# RETAIL OPPORTUNITY FOR LEASE DIRECT ACCESS FROM ROUTE 22

240 ROUTE 22 WEST, SPRINGFIELD, NJ



### 26,000 SF LEASED

EXCLUSIVE RETAIL LEASING

BRIAN KATZ CEO briankatz@katzretail.com (212) 257-4995

#### PROPERTY OVERVIEW

#### HIGHLIGHTS

- 100% Leased 26,000 SF
- Rare opportunity in the premiere retail corridor on Route 22 with eastbound and westbound access
- Accessible from desirable residential communities such as Westfield, Springfield, Maplewood and Summit using Springfield Avenue (via Hillside Avenue) without having to travel on the heavily trafficked Route 22
- 250+ parking spaces and prominent pylon signage options
- Direct deal with long-term lease available
- Neighborhood retailers include:

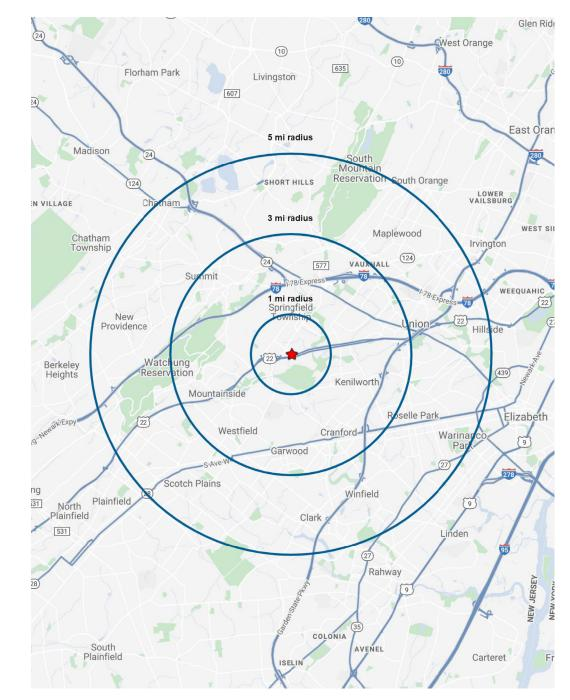


#### DEMOGRAPHICS

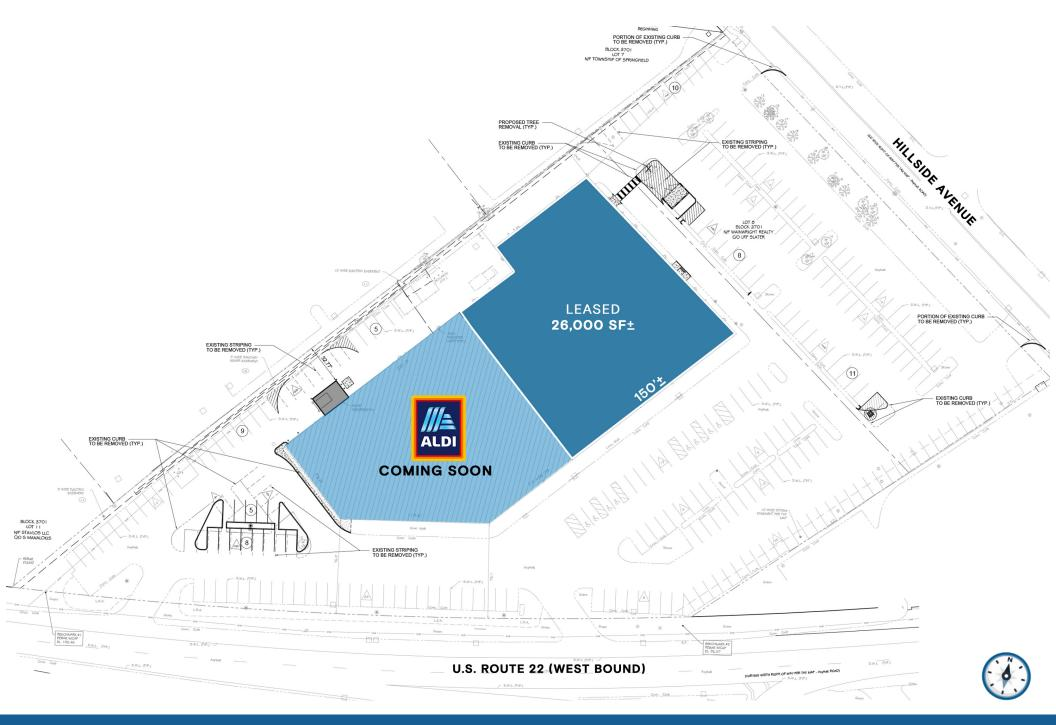
	1 Mile	3 Miles	5 Miles
POPULATION	8,643	121,549	386,983
HOUSEHOLDS	3,208	44,592	137,663
DAYTIME EMPLOYEES	4,343	63,073	132,370
AVERAGE HH INCOME	\$152,413	\$165,021	\$157,725

#### TRAFFIC COUNTS

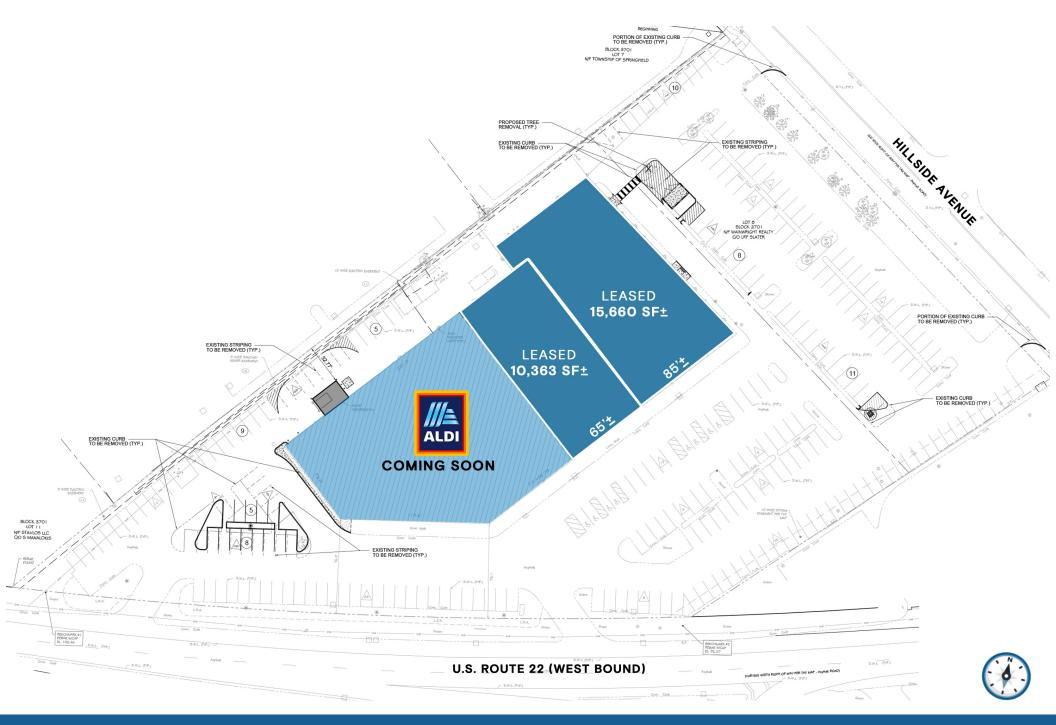
ROUTE 22	85,015 AADT
SPRINGFIELD AVENUE	23,886 AADT



## 240 ROUTE 22 WEST | EXECUTIVE SUMMARY



240 ROUTE 22 WEST | SITE PLAN



# 240 ROUTE 22 WEST | SITE PLAN



### 240 ROUTE 22 WEST | MARKET AERIAL

#### **CONTACT AGENTS**

BRIAN KATZ CEO briankatz@katzretail.com (212) 257-4995



The information herein was obtained from third parties and has not been independently verified by Katz & Associates. Any and all interested parties should have their choice of experts inspect the property and verify all information. Katz & Associates makes no warranties or guarantees as to the information given to any prospective buyer or tenant. REV: 01.22.25